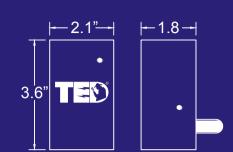
TED series is suitable for use only on 120/240 V single or split-phase 60Hz service (typical of any North American home). TED is suitable for electrical service up to 200 Amps, or up to 800 Amps with four parallel 200A feeds (with 4 MTUs). TED is suitable for services with maximum 350 MCM conductors.

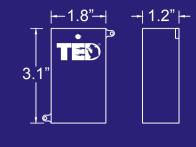
Safe operating range and conditions for TED

	Display/Gateway	мти
Use:	Indoor	Outdoor
Condition:	Dry	Dry/Damp
Temperature:	10-40 C	-40 to 40 C
Relative Humidity:	<80%	<90%
Altitude:	•	3,300 M
Voltage:	100-130 V	100-250 V

Display --| -| |--0.5"



Gateway

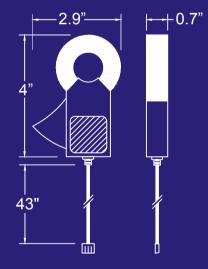


Measuring

Unit (MTU)

Transmitting

Current Transformers (CT's)



MTU to Breaker Cable



Standard **Ethernet** 7' Cable



